# vision australia's carols by candlelight

Broadcast Partner

Presented by AAM

Access Key A customised accessibility guide

# 24th December, 2022

Sidney Myer Music Bowl King's Domain, Linlithgow Avenue, Melbourne <u>carols.visionaustralia.org</u> Ph: 1300 847 466

Updated December 2022 V2

# Contents

Guidelines	<u>3</u>
Did You Know?	<u>4</u>
Booking A Ticket	<u>5</u>
Accessibility for Patrons who are Blind or have	
Low Vision	<u>6</u>
Additional Accessibility Features	2
Parking	<u>8</u>
What Can I Bring?	<u>9</u>
Entry	<u>10</u>
Staff and Assistance	<u>11</u>
Toilets - Main Set	<u>12</u>
Toilets - Seated Stalls	<u>13</u>
Main Event	<u>14</u>
Show (Broadcast) Etiquette	<u>15</u>
Vendors	<u>16</u>
Time to Leave	<u>17</u>
Accessibility	<u>18</u>
Safety	<u>19</u>

# Glossary

AFFL	Above finished floor level
Cityside	Left when facing the stage
Riverside	Right when facing the stage
TGSI	Tactile Ground Surface Indicators

Page 2 of 19

 $\diamond$ 

## Guidelines

Thank you for choosing to use an Access Key for Vision Australia's Carols by Candlelight 2022. This customised accessibility guide provides convenient information about accessing this event. Access Keys are universally designed and suitable for all people, regardless of ability.

For your Access Key to be successful, we recommend you follow these guidelines.

- Access Keys are available online to help you prepare for your visit in advance.
- Access Keys should be read and shared in an environment free of distractions.
- Access Keys can be read independently or shared with a friend, family member, carer or support worker to prepare for the visit.
- If sharing the Access Key with participant, help participant comprehend key points, consistently monitoring for level of understanding.
- If sharing the Access Key with participant, contextualised photographs can be used to summarise information and experiences.
- If using the Access Key as a reflective tool, make sure to enjoy the pivotal link between experience and recall after the visit has taken place.
- Once the visit has taken place, revisit the Access Key to celebrate success.
- Accessibility information is located on page 18.
- Safety information is located on page <u>19</u>.
- Download Access Key in its entirety 19 pages in total.





Access Keys are designed and developed by Access Ability Australia.

To view the full range of free Access Keys available, go to <u>AAA Library</u>. For Access Keys in Braille or audio, please <u>Contact Us</u>. Please complete our feedback <u>survey</u> to help us ensure continuous improvement.

© Access Ability Australia, All Rights Reserved. 2022 DISCLAIMER: All materials have been compiled from information available at time of production. They are not intended to replace professional advice including; but not limited to, access audits. All necessary care has been taken to design and produce Work(s). All measurements provided are within an approximate range. Full implementation guidelines are supplied in accordance with Work(s) in its entirety. You acknowledge and agree that you are using all services and facilities provided by Access Ability Australia at your own risk and you agree to defend, indemnify, save and hold Access Ability Australia harmless from any and all demands, liabilities, costs, losses and claims, howsoever suffered, including but not limited to legal fees that may arise directly or indirectly from any service provided or agreed to be provided by Access Ability Australia. You agree that this indemnification extends to all aspects of the Work(s), including but not limited to implementation and usage. Access Ability Australia are indemnified of all claims, liability, and expenses that may arise from use of Work(s) as per usage and acceptance of these terms and conditions. This Access Key is not to be altered by any parties without express permission of Access Ability Australia.

## Did You Know?

- Vision Australia's Carols by Candlelight is held at the Sidney Myer Music Bowl, located in King's Domain, Melbourne.
- The performers all generously donate their time. All proceeds from ticket sales go toward services to support children who are blind or have low vision.
- Chair rental will be available from Ticketek's website when booking tickets. This is an additional cost. Quantity is limited and subject to availability. Chair rental pick up will be from the cityside of the venue.
- To provide feedback please contact <u>carolsbycandlelight@visionaustralia.org.</u>





# **Booking A Ticket**

Ticket booking is via Ticketek, phone 132 849 or <u>online</u>.

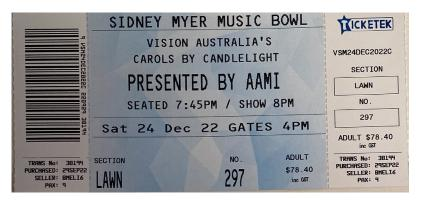
Tickets can be accessed via a mobile phone.

Allocated seating is displayed on tickets.

If you have a special need or accessibility requirement, please call Ticketek on 1300 665 915 or complete <u>Ticketek's Accessible Seating Booking Form</u> and a member of their team will be in touch.

Important: Whilst Vision Australia have increased the amount of seating available for patrons requiring special assistance, we recommend booking as soon as possible as spaces are limited.

If aspects of the performance, such as noise, are an issue, it is recommended patrons purchase a lawn seat or sit near an aisle.



# Accessibility For Patrons Who Are Blind Or Have Low Vision

Concession pricing in the seated stalls section will be available.

Free of charge audio description units will be available for the duration of the event. The units can be picked up from the Information Booth located to the right of Gate 1.

Patrons must sign unit out with identification.

Instructions of use can be provided.

Unit to be returned to the Information Booth at the conclusion of the event.





# Additional Accessibility Features

#### Access Requirements

Wheelchair/Carer spaces are available. Patrons to book as soon as possible via Ticketek's Accessible Seating Line 1300 665 915.

Special access into the venue can be arranged. Please phone the venue to make arrangements on (03) 9281 8000.

Patrons can make themselves aware to a Traffic Management Warden when they arrive if they require support from an Arts Centre Melbourne Usher.

Arts Centre Melbourne Ushers will be available on-site to provide support to people with a disability.



Presented by AAM Breadcast :::

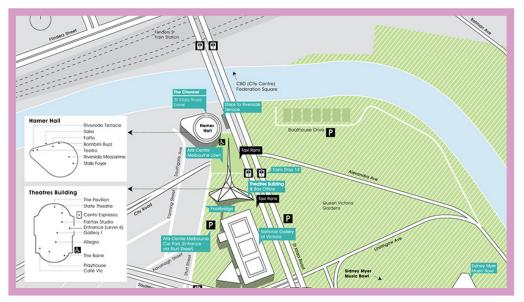
# Parking

From 5am on Friday, 23rd December, parts of Linlithgow Avenue will no longer be available for ANY unauthorised vehicles (unauthorised vehicles are defined as any vehicle that does not have a disability parking permit).

There will be accessible parking bays available next to the roundabout, near the Shrine. Disability parking permits must be displayed at all times to gain access to these car parks.

For patrons requiring special access or assistance, please arrange to be dropped off at the corner of Linlithgow Avenue and Government House Drive. An Arts Centre Melbourne usher will be stationed there to offer assistance.

Golf buggies will be on-site if required for assistance from Linlithgow Avenue and Government House Drive to Gate 1 of the venue. This can be pre-arranged through Arts Centre Melbourne (03) 9281 8000 or you can arrange with the usher at the corner of Linlithgow Avenue and Government House Drive. The next closest available parking is Arts Centre Melbourne, a 10-minute walk from the venue. The best way to enter the Arts Centre Melbourne Car Park is to take the Sturt Street Exit from City Road (when travelling west-bound on City Road) and make a left into the Arts Centre Car Park.





# What Can I Bring?

Security will conduct entry checks for all patrons.

Any items which are not permitted will need to be disposed of or be placed in the cloak room and will be returned to patrons on exit. The cloak room is located to the right of Gate 1 upon entry. Any opened liquids will need to be tipped out prior to entry (there will be water stations to refill water bottles inside the venue).

#### Bring

- Christmas cheer and your best singing voice.
- Picnic blankets, cushions or low backrests.
- Folding chairs that are no more than 20cm in height.
- Picnics.
- Sealed/empty plastic bottles up to 650mls.
- Free tap water is available inside the venue. It is recommended that patrons bring enough water to consume whilst in the queue.
- Comfortable clothing appropriate for the weather, sunhats and sunscreen
- Umbrellas for lawn tickets. Please collapse during performances.
- Collapsible prams (need to be cloaked upon entry unless organised with Arts Centre Melbourne).
- Face masks and hand sanitiser.

#### NOT permitted

- Alcohol (beverages available for purchase!).
- Metal cutlery (including cheese and bread knives).
- Glass.
- Open drink containers.
- Hard sided eskies, coolers and hampers.
- Tents.
- Sun shelters.
- Professional cameras.
- Video cameras or drones.
- Animals (assistance animals permitted)
- Knives and dangerous objects of any kind.
- Illicit substances.
- Lazers.
- Smoking only permitted in designated areas.
- Any items which may impede other people's enjoyment of the show or deemed dangerous.

## Entry

Gate opens at 4pm.

All entry/exit points will be located at Gate 1 only.

Entry can take up to 45 minutes.

It is requested that all patrons move through the venue safely; walking only.

People with additional needs will receive priority entry. There will be an additional access point via Gate 1 for patrons with access requirements.

A Box Office will be available to the right of entry, when facing Gate 1.

An LED screen will be located at Gate 1 providing conditions of entry and general event information.

Venue capacity is approximately 10,000 people.

Sensory Guide





Entertainment

Music People Traffic



RCH INDISE

BOX OFFICE

> Sights Bright flashing lights Crowd movement

Smells Food/Drink Nature Sunscreen

# Staff and Assistance

Arts Centre Melbourne Ushers wear orange shirts and black pants.

There will be a St. John Ambulance Australia (Victoria) first aid station located in the same building as the main set of toilets near the entry/exit, behind the hill.

St. John Ambulance Australia (Victoria) first aid staff wear dark green shirts with reflective patches front and back and black pants.



Presented by AAMI Broadcast



## **Toilets - Main Set**

Location: Main set near the entry/exit, behind the hill.

Includes:

- unisex accessible toilet with artificial lighting
- manual door opening inward. Door clearance 810mm. Twist lock • 1150mm AFFL
- cubicle space 2400mm x 1850mm ٠
- grab bars to the left and behind toilet .
- toilet height 460mm AFFL with left hand transfer .
- sink height 740mm AFFL with lever tap 840mm AFFL •
- baby change area. •

Separate female toilets with 35 cubicles.

#### Includes:

- unisex accessible toilet with artificial lighting
- manual door opening inward. Door clearance 820mm. Twist lock ٠ 1150mm AFFL
- cubicle space 3000mm x 1600mm ٠
- grab bars to the right and behind toilet •
- toilet height 450mm AFFL with right hand transfer •
- sink height 750mm AFFL with lever tap 850mm AFFL. •

Separate male toilets with 4 cubicles.

## Sensory Guide







## **Toilets - Seated Stalls**

Location: Behind the seated stall area.

Includes:

- unisex accessible toilet with artificial lighting
- manual door opening outward. Door clearance 800mm. Twist lock 1140mm AFFI
- cubicle space 1800mm x 2300mm ٠
- grab bars to the right and behind toilet .
- toilet height 440mm AFFL with right hand transfer .
- sink height 780mm AFFL with lever tap 850mm AFFL. •

Separate female toilets with 11 cubicles. Access is via 6 steps down and handrail on one side.

#### Includes:

- unisex accessible toilet with artificial lighting
- manual door opening outward. Door clearance 800mm. Twist lock ٠ 1160mm AFFL
- cubicle space 2300mm x 1800mm •
- arab bars to the left and behind toilet •

Sensory Guide

- toilet height 450mm AFFL with left hand transfer •
- sink height 780mm AFFL with lever tap 880mm AFFL. ٠

Separate male toilets with 2 cubicles. Access is via 6 steps down with handrail on one side.

During the main event, access to the toilets located behind the seated stalls will be restricted due to television cameras. It is recommended patrons use the toilets located behind the hill (toilet - main set). Carer assistance may be required.



Sounds Shared personal space Echo Hand dryers People (excl. accessible) Toilet flushing Water running

Feel

Sights Bright lights Mirror/Reflection

Smells Air Freshener Bathroom smells Disinfectants

## Main Event

First

Patrons are requested to be seated by 7.45pm and are asked to have all umbrellas taken down.

At 8pm the first performance will begin.

Next A welcome announcement will be made.

The hosts will come on stage.

The hosts will introduce each performer and the song/s they will be singing.

During the show Santa Claus will appear.

#### Then

At the end of the show, the hosts will invite all performers on stage to wave goodbye.

Streamers will fill the stage.

The show will finish at approximately 11pm.

Sensory Guide



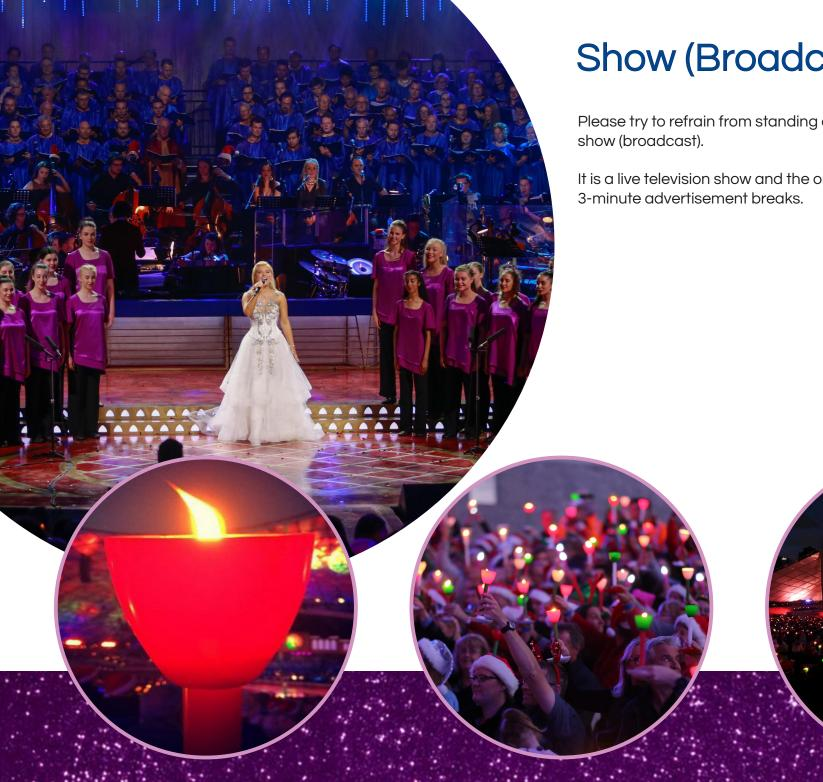


Sounds Announcements Applause/Cheer Entertainment People



Sights Bright flashing lights Crowds Flickering candles Vivid entertainment Smells Food/Drink Sunscreen

Page 14 of 19



# Show (Broadcast) Etiquette

Please try to refrain from standing and moving around during the

It is a live television show and the only breaks available will be

## Vendors

#### Merchandise Stalls

Inside the venue, a fixed Merchandise Stall will be available to the right of Gate 1. On rehearsal night, glowsticks only will be sold. On the main night, glowsticks and Santa hats will be provided free to all patrons on arrival.

Additional stalls are also located on cityside hill and riverside hill.

Merchandise such as candles, bases and cups to catch wax, matches and glow sticks will be available. AAMI branded merchandise such as blankets and ponchos will also be available.

#### Food Vendors

Food Vendors are located behind and on both sides of the hill. They sell food and beverages including soft drink, wine and beer.

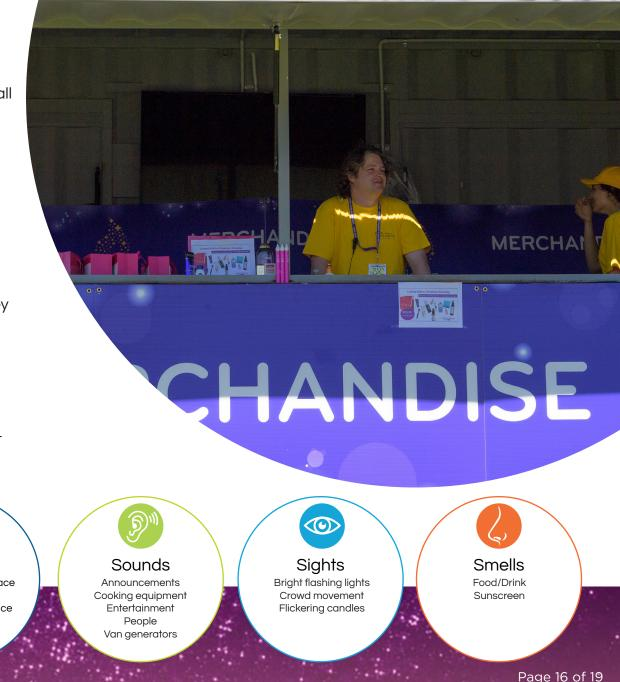
Food vendors this year are Burger Maestro, Spuds – Maestro, Dough Truck, Crepes n Coffee, Pizza Primo, Schnitzel Republic, Taco station, Wrap Roll it, Boost Juice and Amazing Calamari.

There are water taps to refill water bottles next to the food court at the rear of the hill.

### Sensory Guide



# MERCHANDISE



# Time To Leave

The show will conclude at approximately 11pm.

Exit will be through Gate 1. This gate will remain open until midnight.

The venue will remain well-lit until the last person leaves. The pathways will be well-lit and patrolled.

Linlithgow Avenue will remain closed, except for patrons who require special access for an Uber or taxi pickup.

Patrons please note; the driver picking up a passenger with accessibility requirements must know in advance so they can inform a Traffic Management Warden.

Vision Australia and AccessAbilityAustralia would like to wish you and those close to you a very Merry Christmas and a Happy New Year.





# Accessibility

- An additional City of Melbourne toilet block is also located on the riverside of the venue, behind the stage.
- Acceptance of Companion cards.
- Clear path of travel from entry to indoor venue areas.
- Clear signage indicating entrance.
- Wheelchair/Carer spaces available.
- Accessible storage area for mobility aids located at the Cloak Room near Gate 1. Window 1460mm AFFL. Staff available to assist.
- Fixed Merchandise Stall with window 840mm AFFL located near Gate 1.
- Box Office with window 1020mm AFFL.
- Wide, clear internal walkways (with the exception of seated stall section during performance due to television equipment).
- 100-metre pathway leading to seated stalls with gradient at 1:5 (wheelchair users may require assistance).
- Audio description units free of charge.
- Large screens on each side of the venue to provide a better level of viewing.
- Assistance animals welcome.
- Taps to refill water bottles at 1100mm and 7500mm AFFL. No knee clearance.



## Safety

#### THROUGHOUT

- Entry checks and screening will apply including bag checks.
- Security, emergency services and Victoria Police on-site.
- Varied terrain throughout (grass, concrete). Some surfaces with varied and uneven gradient.
- Venue pathway curbs offering shoreline.
- TGSI around back of house outside areas (drop off point carpark and stairs down to stage door area).
- Cables may extend across ground surfaces (appropriate cable trays will be provided).
- Fixed concrete pillars located on either side of the stage.
- Venue well-lit with additional lighting towers throughout.
- Patrolled pathways.
- If first aid is required, please see a St John Ambulance Australia (Victoria) first aid attendee or report to first aid room, located next the main mens toilets or the large marquee, located opposite.
- Defibrillator available for use located in the Event Operation Centre. If required, please alert the nearest Arts Centre Melbourne Usher or security personnel to assess the situation.
- 2401 Wheelie rubbish bins placed throughout venue at height 1060mm AFFL.
- Children must be supervised at all times.

#### SEATED STALLS AND BALCONY

- Limited handrails on 100-metre gradients leading to seated stalls/balconies.
- Ground drainage grates toward base of gradients.
- No TGSI installed prior to steps in stalls.
- No handrails on steps in stalls.
- Faded contrast edging on steps in stalls.
- Lighting on the end of each aisle in stalls.
- Limited use of TGSI installed prior to steps in balcony sections.
- During main performance, protruding TV equipment on pathways.

For updated information on COVID policy visit Arts Centre Melbourne website.